Dear customers! We are from Ukraine!





When you purchase licenses of YouControl services, you help maintain access to information for all society.

YouControl is currently one of the few reliable sources of information that contains data from official registers both as at the beginning of the war, contains previously deleted data and has new ones from all available reliable sources. We do our best to support the functionality of our services, ensure data protection and further work with it.

Support Ukrainian business - renew your YouControl license for next year. You are also investing in building our partnerships with you.

Go to payment

ТОВ "АГРОФІРМА РУБАНСЬКИЙ"

TOVARYSTVO Z OBMEZHENOIU VIDPOVIDALNISTIU "AHROFIRMA RUBANSKYY"

не перебуває в процесі припинення



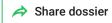
Included in the group ?

"Agroprosperis"











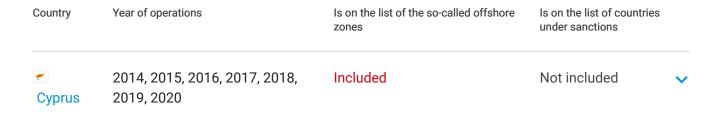


Foreign economic activities*

Important. These data can be obtained automatically directly to your accounting system. Find out more

Operations with separate jurisdictions

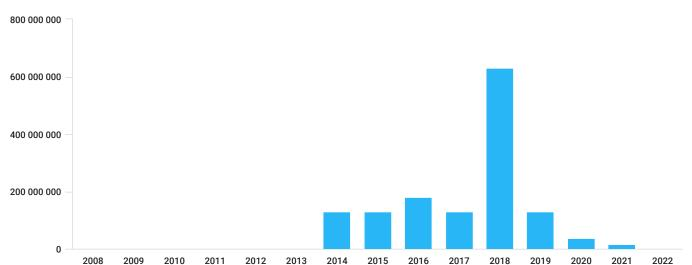




Exports



EXPORT REVENUES

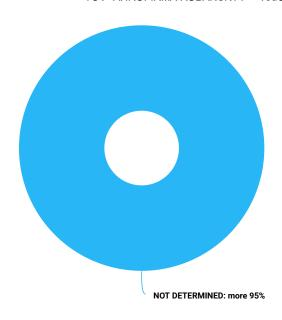


Geography, export

~

EXPORT REVENUES IN 2021 Y.

20212020201920182017

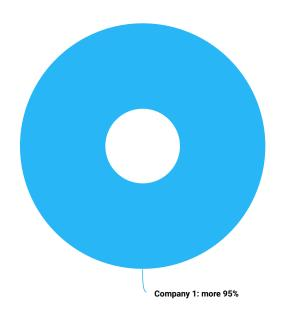


Country	EXPORT REVENUES	Contractors (quantity)	Operations (quantity)
NOT DETERMINED	1 000 000 - 1 500 000	up to 3	3 - 5

TOP-10 contractors, export

EXPORT REVENUES BY COMPANIES IN 2021 Y.

2021 2020 2019 2018 2017



Contractors	EXPORT REVENUES	Operations (quantity)
Company 1 TRADING COUNTRY: NOT DETERMINED	1 000 000 - 1 500 000	3 - 5

Categories of goods, export

EXPORT REVENUES IN 2021 Y.



20212020201920182017

1512: 30 - 35%

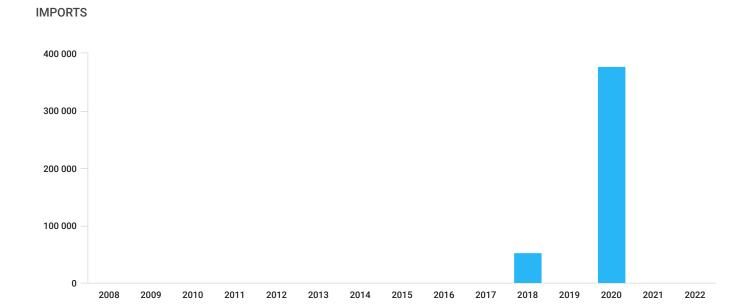
Ukrainian classification of commodities involved in FEA Description

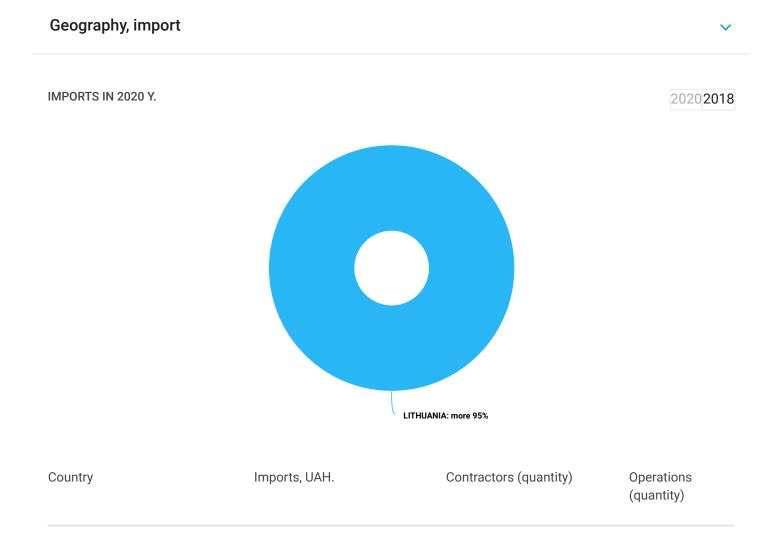
 ${\tt EXPORT\ REVENUES, UAH.}$

1005	Maize (corn)	1 000 000 - 1 500 000
1512	Sunflower-seed, safflower or cotton-seed oil and fractions thereof, whether or not refined, but not chemically modified	450 000 - 500 000

Imports








Country	Imports, UAH.	Contractors (quantity)	Operations (quantity)
LITHUANIA	350 000 - 400 000	up to 3	up to 3

TOP-10 contractors, import

20202018





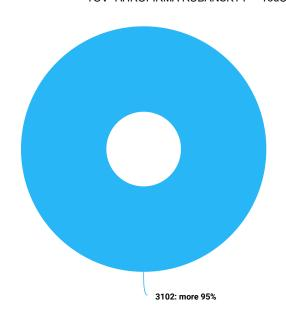
Contractors	Imports, UAH.	Operations (quantity)
Company 1 TRADING COUNTRY: LITHUANIA	350 000 - 400 000	up to 3

Categories of goods, import

...

IMPORTS IN 2020 Y.

2020 2018

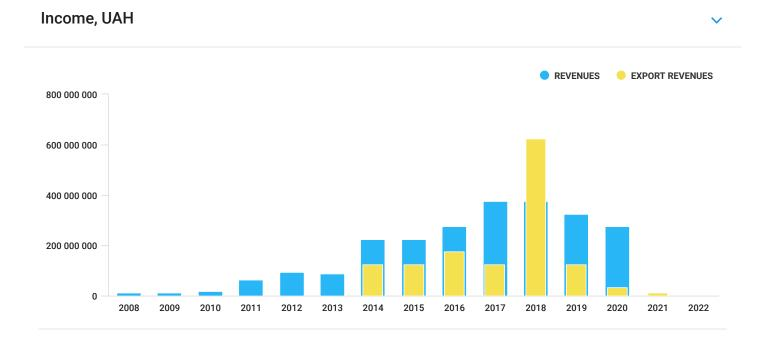


Ukrainian classification of commodities involved in FEA

Mineral or chemical fertilisers, nitrogenous

Description Imports, UAH.

350 000 - 400 000



This analytical indicator shows the share of funds earned as a result of carrying out foreign economic activity in the revenues.

This diagram shows the level of contractor's dependence on the economic situation in the country and risks associated with the termination of export and import operations.

* Note for users!

Analytical information of the "Foreign economic activity" section of the YOUCONTROL System is only advisory. The formation of this data, the streamlining and arrangement of its components, as well as the construction of functional links between it and/or databases (compilations) created on its basis, and/or other data is the result of the work of the special software.

Analytical information of the "Foreign economic activity" section does not replace the existing official information, does not establish any facts or circumstances of legal significance, and cannot be used as expert, auditing, and other official conclusions.

The use of this data by any persons for making managerial, legal, financial, organizational, and any other decisions, actions (or inaction) is carried out by them solely at its discretion, and YOUCONTROL LLC is not responsible for their consequences.